

A corpus-based analysis of schwa deletion in American Conversational English

Na-Young Ryu & Sung-Hoon Hong



Hankuk University of Foreign Studies

Table of Contents

- Introduction
- Previous studies
- Data
- Statistical analysis of schwa deletion
- Discussion



- The central purpose of this paper is to describe the phenomenon of schwa deletion in American conversational English based on the Buckeye Speech Corpus(BSC).
- We highlight a number of factors that play a significant role in schwa deletion and compare the results of the previous studies.
- We offer a statistical analysis of the effects of three linguistic factors contributing to variable schwa deletion.



2.Previous studies

- There are numerous factors contributing to schwa deletion.
 - (1) Lexical stress environment: pre-stress vs. post-stress (Zwicky 1972, Patterson *et al* 2003))
 - (2) Word frequency (Fokes and Bond 1993, Hooper 1976)
 - (3) Sonority relation between the consonants (Zwicky 1972, Hooper 1976, 1978, Pérez 1992, Bybee 2000, 2001)
 - (4) Speech rate and style (Dalby 1986, Nolan 1992)
 - (5) Speaker's dialect (Zwicky 1972)



■ (1) Lexical Stress environment (pre-stress vs. post-stress) based on the Buckeye Speech Corpus.

a. <u>pre-stress schwa-deletion</u> occurs before a stressed syllable. (e.g., p[a]ráde, p[o]líce)

■ (3) Sonority condition that holds between the consonant preceding the target vowel and the consonant following it.

Numerical 1 2 3 4
value

Glides Liquids Nasals Obstruents

(e.g., P[o]lice(p l):4-2=2)



4.Buckeye Speech Corpus & COCA

• The Buckeye Speech Corpus (BSC: Pitt et al. 2007): consists of 40 individual speaker interviews. The speakers spoke a total of over 300,000 word tokens. The speech has been orthographically transcribed and phonetically labeled.





• The Corpus of Contemporary American English (COCA: Davies, 1990~2011): contains more than 425 million words of text and is equally divided among spoken, fiction, popular magazines, newspapers and academic texts. This corpus was used in this study for word frequency.



5.How to collect data

1. Collect data from the Buckeye Speech Corpus and the CELEX (Baayen et al. 1995)

The BSC

- Total data: 269,648
- Information on the orthographic and the phonetic transcription of words

The CELEX

- Total data: 35,804
- Information on the number of the syllable and stress environment
- 2. Find data which contain both reduced vowels $[I, \Lambda/\partial, V]$ ([ih,ah,uh]) in the dictionary pronunciation and delete them in the actual pronunciation using perl and excel programs.

word	Dictionary pronunciation	Actual pronunciation	Schwa deletion (yes/no)	Rate of schwa deletion
'opera'	/aa p ah r ah/	[aa p er ah] [aa p er ah] [aa p r ah] [aa p r ah] [ao p er ah] [aw p r ah] [ow p r ah] [ow p r ah]	No No Yes Yes No Yes Yes Yes	62.5%



Table 1. Data of schwa deletion from the Buckeye Speech Corpus

Total token frequency of schwa deletion	Type frequency of schwa deletion
4,060	63

b[e]cause, b[e]lieve, b[e]long, c[o]llect, c[o]mmit, c[o]mmunity, c[o]mputer, c[o]nnect, c[o]rrect, c[o]rrectness, d[e]serve, d[i]vorce, g[a]rage, h[i]larious, ind[i]rectly, p[o]lice, p[o]litical, s[u]pport, s[u]ppose, s[u]pposed, s[u]pposedly, t[o]gether, t[o]ward, t[o]wards

an[i]mal, av[e]nue, av[e]rage, bas[i]cally, bask[e]tball, cam[e]ra, chath[o]lic, char[a]cter, compass[io]nate, crim[i]nal, cult[u]ral, curr[e]ntly, def[i]cit, def[i]nite, def[i]nitely, diff[e]rent, diff[e]rently, diff[i]cult, disc[i]pline, exc[e]llent, fam[i]ly, fin[a]lly, gall[e]ry, gen[e]ral, gen[e]rally, hist[o]ry, inter[e]st, inter[e]sted, inter[e]sting, nat[io]nal, norm[a]lly, obvi[ou]sly, op[e]ra, pers[o]nal, pers[o]nally, pol[i]cy, pos[i]tive, poss[i]ble, poss[i]bly

Statistical analysis of three factors contributing to schwa deletion

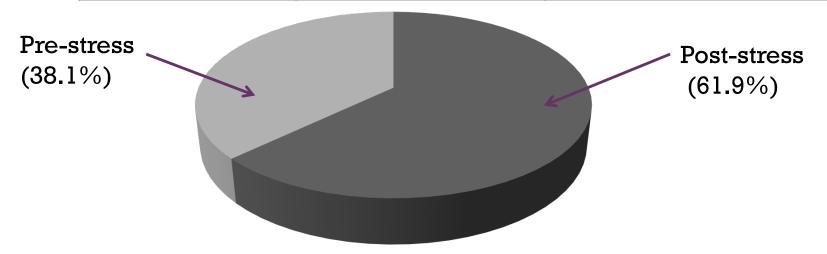
Frequency analysis
Multiple regression analysis

+

7. Effects of lexical stress environment

(pre-stress vs. post-stress)

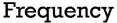
	Pre-stress	Post-stress
Type Frequency	24	39
Example	c[o]'llect, p[o]'lice	'an[i]mal, 'cam[e]ra

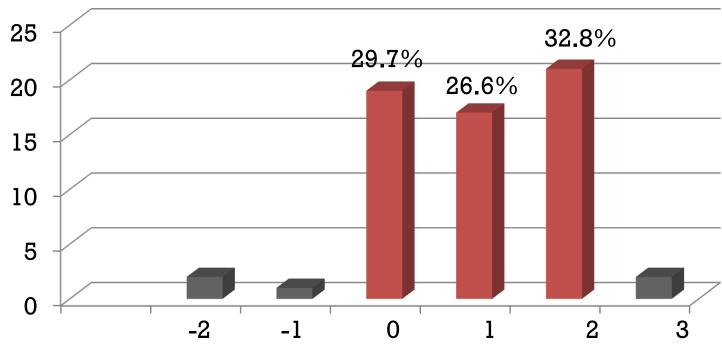


A schwa is more likely to appear in post-stress environment than in pre-stress environment.

+

8. Effects of somority difference between C1 and C2





Sonority distance between C1 and C2

pol[i]cy curr[e]ntly b[e]cause c[o]mputer c[o]rrect t[o]ward



11.Multiple regression analysis of schwa deletion

 $R^2 = .218$

Dependent variable

The rate of schwa deletion (from BSC)

Independent variables

- 1.Stress environment (p=.001) (pre-stress vs. post-stress)
- 2.Sonority distance between C1 and C2 (p=.012)
- 3.Word frequency (p=.953) (from COCA)

11.Discussion

■ The results reveal that the stress environment (prestress vs. post-stress, p-value=.001) and the sonority distance between Cl and C2(p-value=.012) are statistically significant in schwa deletion.

■ For future research, we will include more factors such as the number of syllables, speech rate and style in order to obtain more in-depth results of the phenomenon of schwa deletion in American conversational English.



References

- Bybee, Joan L. (2000). The phonology of the lexicon: evidence from lexical diffusion.
- Bybee, Joan L. (2001). Phonology and Language Use.
- Dalby, Jonathan M. (1998). Phonetic structure of fast speech in American English
- Fokes, Joann. & Bond, Z.S. (1993). The elusive/illusive syllable.
- Hooper, Joan B. (1978). Constraints on schwa-deletion in American English.
- Pérez, Particia (1992). Gradient Sonority and Harmonic Foot Repair in English Syncope.
- Pitt, M.A., Dilley, L., Johnson, K., Kiesling, S., Raymond, W., Hume, E. and Fosler-Lussier, E. (2007) Buckeye Corpus of Conversational Speech (2nd release)
 [www.buckeyecorpus.osu.edu]
- Zwicky, Arnold (1972). Note on a Phonological Hierarchy in English.